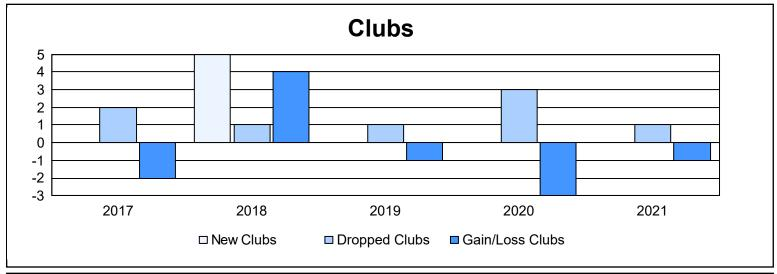
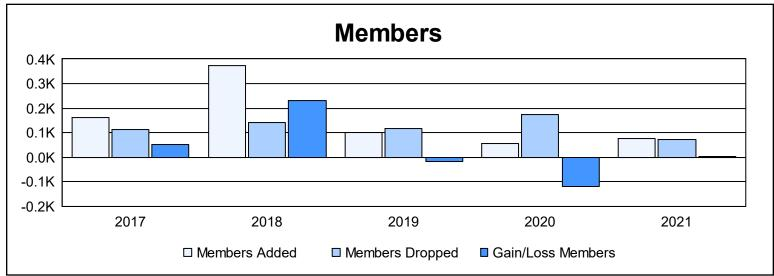
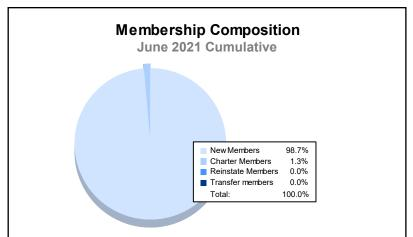
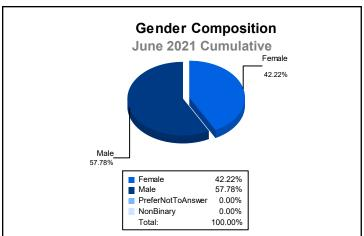
District 115CN As of June 2021 Cumulative

Year	New Clubs	Dropped Clubs	Gain/ Loss Clubs	New Members	Charter Members	Reinstate Members	Transfer Members	Total Member Added	Total Members Dropped	Gain/ Loss Members
2016-2017	0	2	-2	148	3	9	2	162	112	50
2017-2018	5	1	4	232	118	21	2	373	141	232
2018-2019	0	1	-1	96	3	0	1	100	116	-16
2019-2020	0	3	-3	48	5	2	0	55	173	-118
2020-2021	0	1	-1	74	1	0	0	75	74	1
Average	1	2	-1	120	26	6	1	153	123	30









MBR0065 Page 2 of 2 5/10/2022 2:53:24AM